# 



#### INFINITY DUTRAGE

175 years into the future, Humankind has reached the stars. The largest nations wage secret wars and the shadowy actions of covert operatives decide the fate of the Human Sphere.

Knauf, a veteran sniper, lived much of his life undercover, participating in a slew of atrocities until the day one operation took his very soul. Broken and hopeless, he gave up the fight thinking his past would stop haunting him.

He was wrong

Without his involvement, the loose ends of that operation grew ever tangled and threatened to upset the precarious balance of power that keeps the Human Sphere together. Recruited once more time, now Knauf must confront his own misdeeds and his very self in a frenzy of betrayal and destruction that no one can survive.

#### **INFINITY OUTRAGE MISSION SET**

Outrage, the first Infinity manga, is a spy story full of action with charismatic characters who remain etched in your memory that allows you to discover more about the Human Sphere and the powers running it.

In honor of these characters the Infinity Outrage box was released, including the main characters of the Dolly Dagger Team, as well as their antagonist, Jethro. However, due to the circumstances of the story, these characters cannot be part of official ITS lists. Nevertheless, these characters and the great models personifying them deserve troop profiles to play with, just not in ITS tournaments.

Here you will find a complete and closed Army List including all the members of the Dolly Dagger Team, and the text of each mission details how they work.

But this set would be nonsense without the Dolly Dagger Team's antagonists, Jethro and his allies from the Druze Society. Therefore, this pack also includes the Druze Bayram Security, a mercenary Sectorial Army to create army lists with and pit against the Dolly Dragger Team.

This mission set will not only allow you to play with the main characters of Outrage, but also reproduce some of the most intense action scenes from the manga through the four scenarios:

- » **Run-in on Paradiso** represents Jethro's ambush of a PanOceanian force in the jungles of Paradiso.
- » Here comes Dolly Dagger recreates the leading team's arrival in the Svalarheima zone of operations and their clash with the Druze forces.
- » **Dolly heavy mamma** replays the crucial moments of the confrontation between the Dolly Dagger Team and the Druzes.
- » Watch out there, baby represents the flight from Svalarheima and the attack by the Yu Jing security forces.

Each set includes a Narrative Mode that makes it possible for these two forces to face each other, apart from PanOceanian and Yu Jing lists in the first and last set, in order to easily recreate these amazing action scenes.

Despite the fact that these two profiles cannot be used in ITS, the system used in the missions is the same, and the number of sets perfectly allows the organization of an Infinity tournament, though not an official one. So don't wait any longer, get on the Dolly Dagger and experience Outrage, now live!

# CHARACTERS





## DUFRAGE
















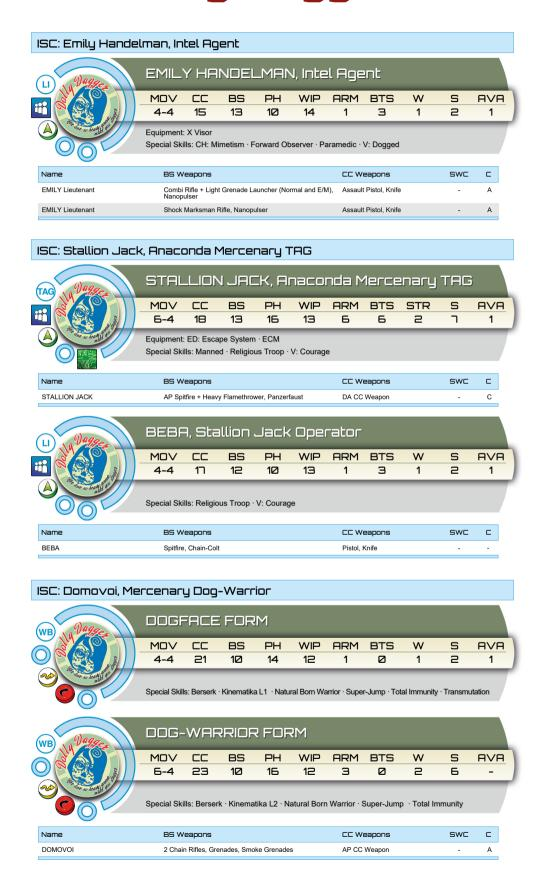






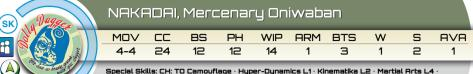


#### **Dolly Dagger Team**





#### ISC: Nakadai, Mercenary Oniwaban

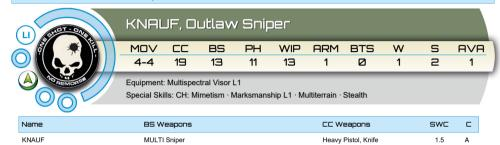


Special Skills: CH: TO Camouflage  $\cdot$  Hyper-Dynamics L1  $\cdot$  Kinematika L2  $\cdot$  Martial Arts L4 Multiterrain  $\cdot$  Superior infiltration  $\cdot$  V: Dogged

Name	BS Weapons	CC Weapons	SWC	⊏
NAKADAI	Boarding Shotgun, Nanopulser	Pistol, Monofilament CC Weapon, Knife	-	В

#### ISC: Knauf, Outlaw Sniper

Mercenary Troops



#### ISC: Uhahu, Hacker for Hire



COST TABLE
A = 31 POINTS
B = 50 POINTS
C = 75 POINTS



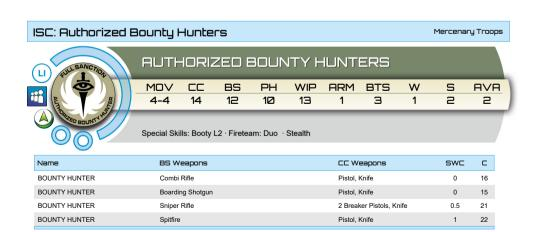


### Druze Bayram Security



#### ISC: Druze Shock Teams Mercenary Troops DRUZE SHOCK TEAMS PH WIP AVA MOV 85 ARM BTS 5 13 2 Total Special Skills: Fatality L1 · Fireteam: Duo · Veteran L1

Name	BS Weapons	CC Weapons	SWC	_
DRUZE (X Visor)	Combi Rifle, Chain-colt	Viral Pistol, Knife	0	23
DRUZE	HMG, Chain-colt	Viral Pistol, Knife	1.5	29
DRUZE (Fireteam: Haris, X Visor)	Combi Rifle, Chain-colt, D.E.P.	Pistol, CC Weapon	1	25
DRUZE (X Visor)	Combi Rifle, Chain-colt, Panzerfaust	Viral Pistol, Knife	0	25
DRUZE (X Visor)	Combi Rifle, Light Grenade Launcher (E/M and Nimbus)	Viral Pistol, Knife	0.5	27
DRUZE (X Visor)	Shock Marksman Rifle, Chain-colt	Viral Pistol, Knife	0	27
DRUZE (X Visor)	Spitfire	Pistol, CC Weapon	1.5	27
DRUZE Hacker (Killer Hacking Device)	Combi Rifle, Pitcher, D-Charges	Viral Pistol, Knife	0	25
DRUZE Hacker (Assault Hacking Device)	Combi Rifle, Pitcher, D-Charges	Viral Pistol, Knife	0.5	28
DRUZE Paramedic (X Visor, MediKit)	Combi Rifle, Chain-colt	Viral Pistol, CC Weapon	0	25
DRUZE Lieutenant (X Visor)	Combi Rifle, Chain-colt	Viral Pistol, CC Weapon	0	23





#### ISC: Bashi Bazouks

Mercenary Troops

2



Name	BS Weapons	CC Weapons	SWC	⊏
BASHI BAZOUK	Rifle + Light Shotgun	Pistol, CC Weapon	0	16
BASHI BAZOUK	Boarding Shotgun	Pistol, CC Weapon	0	15
BASHI BAZOUK	AP Rifle	2 Breaker Pistols, CC Weapon	0	17
BASHI BAZOUK	Combi Rifle, E/Mauler	Pistol, CC Weapon	0	17
BASHI BAZOUK	Submachine Gun, Chain-colt	Pistol, CC Weapon	0	12
BASHI BAZOUK (Specialist Operative)	Rifle + Light Shotgun	Pistol, CC Weapon	0	16

#### ISC: Pathfinder Dronbot

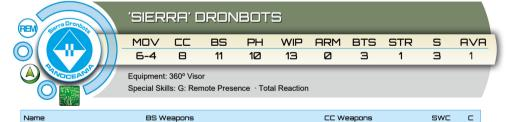
Support Troops



Name	BS Weapons	CC Weapons	SWC	⊏
PATHFINDER DRONBOT	Combi Rifle, Sniffer	Electric Pulse	0	16

#### ISC: Sierra Dronbot

Support Troops



#### ISC: Clipper Dronbot

HMG

SIERRA DRONBOT

Support Troops

25



Name	BS Weapons	CC Weapons	SWC	⊏
CLIPPER DRONBOT	Smart Missile Launcher	Electric Pulse	1.5	18

Electric Pulse









#### Druze Bayram Security sectorial army



	TROOP	AVA	FIRETEAM
	DRUZE SHOCK TEAMS	TOTAL	DUO, HARIS, CORE
	AUTHORIZED BOUNTY HUNTERS	2	DUO
	Bashi Bazouks	2	
	PATHFINDER DRONBOT	3	
	SIERRA DRONBOT	1	
	CLIPPER DRONBOT	1	
	FUGAZI DRONBOT	2	
MAQOII E	NASMAT REMOTES	5	
	JETHRO, DRUZE SNIPER	1	
	SCARFACE & CORDELIA, MERCENARY ARMORED TEAM	1	



#### **FATALITY**

The owners of this Special Skill have a killer instinct and a special dexterity to increase the damage caused to their target. This is a levelled Special Skill.

#### FATALITY LEVEL 1 (AUTOMATIC SKILL)

#### **LABELS**

Optional.

#### **REQUIREMENTS**

This Special Skill can only be used if the user has declared a BS Attack using the BS Attribute.

#### **EFFECTS**

» This Special Skill applies a MOD of +1 to the Damage value of the BS Weapon of its user.

#### REMEMBER:

This Special Skill is not applied when using Technical Weapons or Throwing Weapons.



#### SCENE OI. RUN-IN ON PARADISO

"Elite marksman type. Top-of-the-line equipment and augments. A Bagh-Mari unit had a run-in with him on Paradiso."

Emily Handelman. Infinity Outrage.

Table Configuration: A.

Special Rules: Sectors (ZO), Dominate ZO, INTELCOM Card (Support and Control), Killing, Designated Target, Narrative Mode.

#### MISSION OBJECTIVES

#### MAIN OBJECTIVES

- » To dominate the nearest Sector to your Deployment Zone (1 Objective Point).
- » To dominate the central Sector (3 Objective Points).
- » To dominate the **farthest** Sector from your Deployment Zone (4 Objective Points).
- » To Kill the Designated Target (1 Objective Points).

#### **CLASSIFIED**

Each player has 1 Classified Objective (1 Objective Point).

#### **FORCES**

SIDE A: 300 points.

SIDE B: 300 points.

#### DEPLOYMENT

Both players will deploy on opposite sides of the game table, in a standard Deployment Zone 12 inches deep.

#### **SCENARIO SPECIAL RULES**

#### **GAME TABLE SIZE**

48 x 48 inches.

#### SECTORS (ZO

When the game is finished, **but not before**, 3 Sectors are marked out. These Sectors are 8 inches deep and as wide as the game table. Two of these Sectors are placed 4 inches from the central line of the game table, one on each side, and the third Sector is a strip 8 inches deep in the central area of the table.

In this scenario each Sector is considered a Zone of Operations (ZO).

#### **DOMINATE ZO**

A Zone of Operations (ZO) is considered Dominated by a player if he has more Army Points than the adversary inside the area. Only troops represented by miniatures or Markers (Camouflage, Spawn-Embryo, Seed-Embryo...) count, as well as Al Beacons, Proxies and G: Servant Troops. Troops in a Null state do not count. Markers representing weapons or pieces of equipment (like Mines or Deployable Repeaters), fake Holoechoes, and any Marker that does not represent a trooper does not count either.

A trooper is inside a *Zone of Operations* when more than half the *trooper's* base is inside that *ZO*.

#### **SHASVASTII**

Troops possessing the *Shasvastii* Special Skill that are inside a *Zone of Operations* count while they are in the *Spawn-Embryo* state or any non-*Null* state.

#### **BAGGAGE**

Troops possessing the *Baggage* piece of Equipment that are inside a *Zone* of *Operations* and any non-*Null* state also count, providing the extra Army Points this piece of Equipment grants.

#### INTELCOM CARD (SUPPORT AND CONTROL)

Before the beginning of the game, but after choosing the *Classified Objective*, the player must inform to his adversary if that card will be his *Classified Objective* or his *INTELCOM Card*. Each player rolls a die and the one who gets the highest score must be the first who announces his decision to his adversary. The content of the card, whether the mission or the card numeric value, is considered *Private Information*, no matter which use the player has chosen for it.

At the end of the third *Game Round* when the game ends and the players count up their points following the order established by the *Initiative*, the player can use his *INTELCOM Card* applying the *Support and Control Mode*.

**Support and Control Mode:** the player can add the value of the Support and Control Card to the total of Army Points he possess in the Zone of Operations (ZO) he prefers, but only if he has at least one trooper in a state not considered Null inside that ZO.

#### **DESIGNATED TARGET**

- » In this scenario, the *Designated Target for Side A* is any given Bagh-Mari from the Bagh-Mari Fireteam chosen by player A after the *Deployment Phase*.
- » In this scenario, Jethro, Druze Sniper, is the Designated Target for Side B.





#### **KILLING**

A trooper is considered Killed when he enters Dead state, or is in a Null state at the end of the game.

Troopers that have not been deployed on the game table at the end of the

game, will be considered to be Killed by the adversary.

#### **NARRATIVE MODE**

This scenario must be played in a Narrative Mode to reflect the events that happened in the Infinity: Outrage manga.

» In this scenario, Side A can only use those troops appearing in the Druze Bayram Security Army List.

The presence of Jethro, Druze Sniper is compulsory in the Army List of Side A.

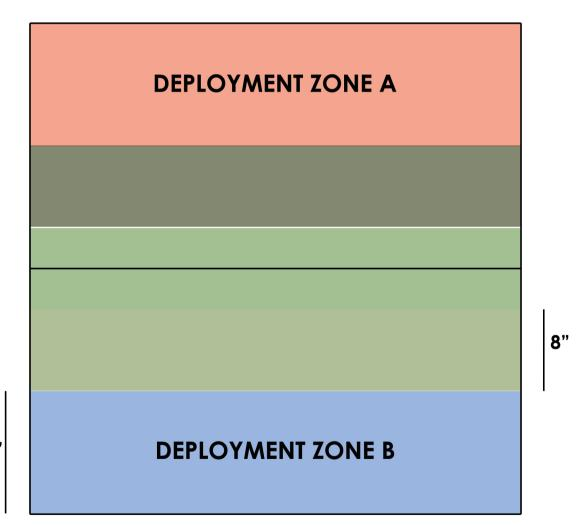
In this mission the use of Fireteam: Core, Duo and Haris is allowed for the Druze Shock Teams.

» In this scenario, Side B will always be a Sectorial Army of the Acontecimento Shock Army.

However, the presence of a Bagh-Mari Fireteam is compulsory in the Army List of Side B.

#### **END OF THE MISSION**

This scenario has a limited time frame, so it will automatically finish at the end of the third Game Round.



12"



#### SCENE 02. HERE COMES, DOLLY DAGGER

"Show's on. This should be no sweat for a team of competent professionals. I always assumed that's what you were, and now you get to prove me right."

Emily Handelman. Infinity Outrage.

Table Configuration: A.

Special Rules: Limited Insertion, Quadrants (ZO), Dominate ZO, Sniper, No HVT, INTELCOM Card (Support and Control), Narrative Mode.

In this scenario each Quadrant is considered a Zone of Operations (ZO).

#### **DOMINATE ZO**

A Zone of Operations (ZO) is considered Dominated by a player if he has more Army Points than the adversary inside the area. Only troops represented by miniatures or Markers (Camouflage, Spawn-Embryo, Seed-Embryo...) count, as well as AI Beacons, Proxies and G: Servant Troops. Troops in a Null state do not count. Markers representing weapons or pieces of equipment (like Mines or Deployable Repeaters), fake Holoechoes, and any Marker that does not represent a trooper does not count either.

A trooper is inside a *Zone of Operations* when more than half the *trooper's* base is inside that *ZO*.

#### **SHASVASTII**

Troops possessing the *Shasvastii* Special Skill that are inside a *Zone of Operations* count while they are in the *Spawn-Embryo* state or any non-*Null* state

#### BAGGAGE

Troops possessing the *Baggage* piece of Equipment that are inside a *Zone* of *Operations* and any non-*Null* state also count, providing the extra Army Points this piece of Equipment grants.

#### **SNIPER**

In this scenario Knauf, Outlaw Sniper, and Jethro, Druze Sniper, are considered the *Sniper* objectives for each Army List.

#### **KILLING**

A trooper is considered Killed when he enters Dead state, or is in a Null state at the end of the game.

Troopers that have not been deployed on the game table at the end of the game, will be considered to be *Killed* by the adversary.

#### NO HVT

In this scenario, neither the HVT Model nor the Secure HVT rules are applied. Players cannot deploy their HVT model on the game table, and must remove the HVT Classified Objectives cards from their Classified Deck.

#### INTELCOM CARD (SUPPORT AND CONTROL

Before the beginning of the game, but after choosing the Classified Objective, the player must inform his adversary if that card will be his Classified Objective or his INTELCOM Card. Each player rolls a die and the one who gets the highest score must be the first who announces his decision to his adversary. The content of the card, whether the mission or the card numeric value, is considered Private Information, no matter which use the player has chosen for it.

#### MISSION OBJECTIVES

#### MAIN OBJECTIVES

- » Dominate the same number of Quadrants as the adversary at the end of each Game Round (1 Objective Point, but only if at least 1 Quadrant is Dominated by the player).
- » Dominate more Quadrants than the adversary at the end of each Game Round (2 Objective Points).
- » Kill the enemy Sniper (2 Objective Points).
- » Kill the enemy Sniper with your own Sniper (1 extra Objective Point).

#### **CLASSIFIED**

Each player has 1 Classified Objective (1 Objective Point).

#### **FORCES**

SIDE A: Dolly Dagger's Team.

SIDE B: 250 points.

#### DEPLOYMENT

Both players will deploy on opposite sides of the game table, in a Deployment Zone 16 inches deep.

#### SCENARIO SPECIAL RULES

#### **GAME TABLE SIZE**

48 x 48 inches.

#### **LIMITED INSERTION**

- » Players are not allowed to use Army Lists with more than One Combat Group.
- » The Strategic Use of Command Tokens is not allowed.

#### QUADRANTS (ZO)

At the end of each *Game Round*, but not before, the table is divided into four areas as seen on the map. Each player then checks how many *Quadrants* he is dominating and counts their *Objective Points*.





At the end of the third Game Round when the game ends and the players NARRATIVE MODE 1 count up their points following the order established by the *Initiative*, the player can use his INTELCOM Card applying the Support and Control Mode.

Support and Control Mode: the player can add the value of the Support and Control Card to the total Army Points he has in the Zone of Operations (ZO) of his choosing, but only if he has at least one trooper in a non-Null state inside that ZO.

#### NARRATIVE MODES

This scenario can be played in two different Narrative Modes to reflect the events that happened in the Infinity: Outrage manga.

» In this scenario, Side A can only use those troops appearing in the Dolly Dagger's Team Army List.

In this mission, each Regular troop of the Dolly Dagger's Team Army List provides 2 Regular Orders to the Orders Pool of Side A.

The presence of Knauf, Outlaw Sniper is compulsory in the Army List of Side A.

» In this scenario, Side B can only use those troops appearing in the Druze Bayram Security Army List.

The presence of Jethro, Druze Sniper is compulsory in the Army List of

In this mission the use of Fireteam: Core, Duo and Haris is allowed for the Druze Shock Teams.

#### NARRATIVE MODE 2

» In this scenario, in Narrative Mode 2, Side B can be any Generic or Sectorial Army.

However, the presence of Jethro, Druze Sniper is compulsory in the Army List of Side B.

#### **END OF THE MISSION**

This scenario has a limited time frame, so it will automatically finish at the end of the third Game Round.

	DEPLOYMENT ZONE A	
16"	QUADRANT 1	QUADRANT 2
	QUADRANT 3	QUADRANT 4
16"	DEPLOYMENT ZONE B	

24"

#### DUFRAGE DILU HEAVY NAANAA

"Beba, you're fire support. Cut a path for the boys. Uhahu, your job is to protect Stallion Jack from outside interference. Domovoi, Nakadai, you go next. Strike force. Knauf, keep to the roofs. I need you focused exclusively on rooting out their sniper, Jethro."

Emily Handelman, Infinity Outrage.

Table Configuration: B.

Special Rules: Limited Insertion, Sniper, Killing, Reinforced Tactical Link, No Quarter, No HVT, Specialist Troops, Narrative Modes.

#### MISSION OBJECTIVES

**SCENE 03.** 

#### MAIN OBJECTIVES

- » To kill the same amount of Army Points as the adversary (2 Objective Points).
- » To Kill more Army Points than the adversary (3 Objective Points).
- » To Kill the enemy Sniper (3 Objective Points).
- » To Kill the enemy Sniper with your own Sniper (2 extra Objective Points).

#### **CLASSIFIED**

Each player has 1 Classified Objective (2 Objective Points).

#### **DEPLOYMENT**

Both players will deploy on opposite sides of the game table, in a standard Deployment Zone 12 inches deep.

#### **SCENARIO SPECIAL RULES**

#### **GAME TABLE SIZE**

48 x 48 inches.

#### LIMITED INSERTION

- » Players are not allowed to use Army Lists with more than one Combat Group.
- » The Strategic Use of Command Tokens is not allowed.

#### **SNIPER**

In this scenario Knauf, Outlaw Sniper, and Jethro, Druze Sniper, are considered the *Sniper* objectives for each Army List.

#### KILLING

A trooper is considered Killed when he enters Dead state, or is in a Null state at the end of the game.

Troopers that have not been deployed on the game table at the end of the game, will be considered to be *Killed* by the adversary.

#### REINFORCED TACTICAL LINK

In this scenario the rule Loss of Lieutenant does not apply.

In this mission, the identity of the *Lieutenant* is always *Public Information*. The player must indicate which Marker is the Lieutenant if it is in a Marker state (Camouflaged, TO Camouflaged...) or which Markers are the Lieutenant in the case of a Holoprojector.

The *Lieutenant* must be placed on the game table at the beginning of the first *Game Round*, either as a model or as a Marker. Players may not deploy their *Lieutenants* in the *Hidden Deployment* state.

If the player lacks a *Lieutenant* during the *Tactical Phase* of their *Active Turn* because this trooper was not deployed or because it is in an *Isolated* or a *Null* state (*Unconscious, Dead, Sepsitorized...*), then the player must name a new *Lieutenant*, without Order expenditure. The identity of this new *Lieutenant* is also *Public Information*. It is compulsory such *Lieutenant* be a model or a Marker placed on the game table.

#### NO OUARTER

In this scenario, Retreat! rules are not applied.

#### NO HVT

In this scenario, neither the HVT Model nor the Secure HVT rules are applied. Players cannot deploy their HVT model on the game table, and must remove the HVT Classified Objectives cards from their Classified Deck.

#### SPECIALIST TROOPS

For the purposes of this scenario, only *Hackers, Doctors, Engineers, Forward Observers, Paramedics* and troops possessing the *Chain of Command Special Skill are considered Specialist Troops*.

Hackers, Doctors and Engineers cannot make use of Repeaters or G: Servant models to perform tasks reserved to Specialist Troops.

**Remember:** Troops with the *Specialist Operative* Special Skill can accomplish the different functions *Specialist Troops* have in this scenario.

A Specialist Trooper with a Disabled Marker can still accomplish the Objectives of this scenario.





#### **NARRATIVE MODES**

This scenario can be played in two different Narrative Modes to reflect the events that happened in the Infinity: Outrage manga.

» In this scenario, Side A can only use those troops appearing in the **Dolly Dagger's Team** Army List.

In this mission, each *Regular* troop of the **Dolly Dagger's Team** Army List provides **2 Regular Orders to the** *Orders Pool* of Side A.

The presence of Knauf, Outlaw Sniper is compulsory in the Army List of Side A.

#### **NARRATIVE MODE 1**

» In this scenario, Side B can only use those troops appearing in the **Druze Bayram Security** Army List.

The presence of Jethro, Druze Sniper is compulsory in the Army List of Side  $\ensuremath{\mathsf{B}}.$ 

In this mission the use of Fireteam: Core, Duo and Haris is allowed for the Druze Shock Teams.

#### NARRATIVE MODE 2

 $\ensuremath{\text{\textit{w}}}$  In this scenario, in Narrative Mode 2, Side B can be any Generic or Sectorial Army.

However, the presence of Jethro, Druze Sniper is compulsory in the Army List of Side B.

#### **END OF THE MISSION**

This scenario has a limited time frame, so it will automatically finish at the end of the **third** *Game Round*.

# DEPLOYMENT ZONE A DEPLOYMENT ZONE B

16'



#### SCENE 04. WATCH OUT THERE, BABY

"This is the Yu Jing StateEmpire security force. You are engaged in unlawful activity inside a restricted area. Lay down your weapons immediately or you will be exterminated."

Commanding Officer of the Yu Jing Intervention Force. Infinity Outrage.

Table Configuration: A.

Special Rules: Forward Zone, Killing Zone, Exit Zone, Killing, No Quarter, Hacker, No HVT, Narrative Mode.

#### MISSION OBJECTIVES

#### ATTACKER OBJECTIVES

- » Prevent more than two enemy troopers from exiting the game table through the Exit Zone (3 Objective Points).
- » Prevent **any** enemy troopers from exiting the game table through the Exit Zone (4 Objective Points, not cumulative with the previous Objective).
- » Prevent the enemy Lieutenant and the enemy Hacker from exiting the game table through the Exit Zone (2 extra Objective Points).
- » Kill the half or more Army Points of the adversary's Army List (3 Objective Points).
- » Kill all the Army Points of the adversary's Army List (4 Objective Points, not cumulative with the previous Objective).

#### **DEFENDER OBJECTIVES**

- » Have two of the troopers belonging to his Army List exit the game table through the Exit Zone (3 Objective Points).
- » Have at least three of the troopers belonging to his Army List exit the game table through the *Exit Zone* (4 Objective Points, not cumulative with the previous Objective).
- » Have the Lieutenant and the Hacker of his Army List exit the game table through the Exit Zone (3 extra Objective Points).
- » Kill 80 or less Army Points of the adversary's Army List (1 Objective Point only if the player has Killed at least one enemy trooper).
- » Kill 160 or less Army Points of the adversary's Army List (2 Objective Point not cumulative with the previous Objective).
- » Kill more than 160 Army Points of the adversary's Army List (3 Objective Point not cumulative with the previous Objective).

#### CLASSIFIED

Each player has 1 Classified Objective (1 Objective Point).

#### **FORCES**

ATTACKER: 200 points.

DEFENDER: 250 points.

#### DEPLOYMENT

**DEFENDER**. The Defender will deploy on one side of the game table, in a standard *Deployment Zone* 12 inches deep.

The Defender cannot use Special Skills (Airborne Deployment (AD), Forward Deployment, Infiltration...) to deploy beyond the limits of the Forward Zone.

The Defender cannot use any Special Skill to deploy inside the enemy's Deployment Zone.

**ATTACKER**. The Attacker possesses two Deployment Zones (18  $\times$  10 inches, see the map) placed on both sides of the center area of the game table. The Attacker can place his troops freely in both zones.

Those Attacker's troops possessing the Forward Deployment, Mechanized Deployment and Infiltration Special Skills can only consider the Killing Zone as their own half of the game table.

#### **SCENARIO SPECIAL RULES**

#### **GAME TABLE SIZE**

48 x 48 inches.

#### FORWARD ZONE

This is the 6 x 48 inch area placed besides the Defender's Deployment Zone.

#### **KILLING ZONE**

The Killing Zone is the  $18 \times 28$  inch area placed between the two Attacker's Deployment Zone.

#### **EXIT ZONE**

One of the edges of the game table is defined as the Exit Zone. Players will consider a trooper to have exited the game table at the end of the Order or ARO in which his base is in contact with the edge of the game table designed as the Exit Zone.

Troops that exit the game table do not provide their Order to the *Order Pool* in the *Tactical Phase* of the subsequent *Active Turns* of their player.

#### **KILLING**

A trooper is considered Killed when he enters Dead state, or is in a Null state at the end of the game.

Troopers that have not been deployed on the game table at the end of the game, will be considered to be *Killed* by the adversary.





#### **NO QUARTER**

In this scenario, Retreat! rules are not applied.

#### **HACKER**

The presence of a *Hacker* is compulsory in the Army List of the Defender.

#### NO HVT

In this scenario, neither the HVT Model nor the Secure HVT rules are applied. Players cannot deploy their HVT model on the game table, and must remove the HVT Classified Objectives cards from their Classified Deck.

#### **NARRATIVE MODES**

This scenario can be played in two different Narrative Modes to reflect the events that happened in the Infinity: Outrage manga.

 $\ensuremath{\text{\textit{w}}}$  In this scenario, the Attacker can be a Generic Army of Yu Jing or the Imperial Service Sectorial Army.

The Attacker can add a Gūijiǎ to his Army List without Point Cost or SWC. This Gūijiǎ will have also the AD: Combat Jump Special Skill.

#### JARRATIVE MODE 1

» In this scenario, the Defender can only use the troops appearing in the Dolly Dagger's Team Army List.

In this mission, each *Regular* troop of the **Dolly Dagger's Team** Army List provides **2 Regular Orders to the** *Orders Pool* of the Defender.

#### NARRATIVE MODE 2

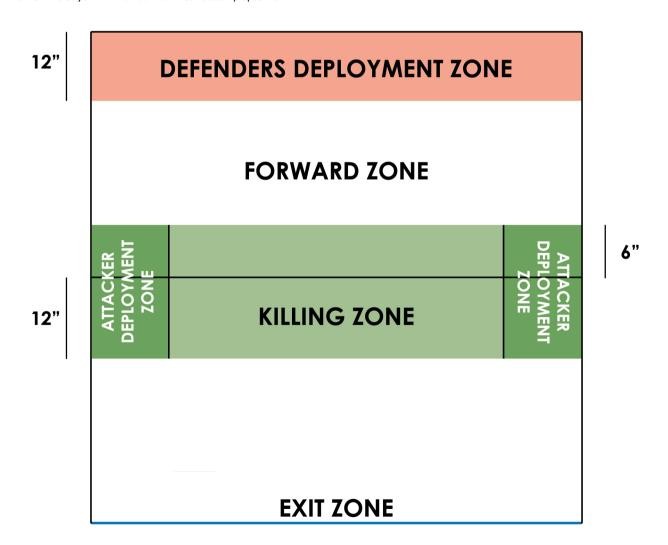
 $\ensuremath{\mathtt{w}}$  In this scenario, the Defender can only use those troops appearing in the  $\ensuremath{\mathbf{Druze}}$   $\ensuremath{\mathbf{Bayram}}$   $\ensuremath{\mathbf{Security}}$   $\ensuremath{\mathsf{Army}}$  List.

The presence of Jethro, Druze Sniper is compulsory in the Army List of the Defender

In this mission the use of Fireteam: Core, Duo and Haris is allowed for the Druze Shock Teams.

#### **END OF THE MISSION**

This scenario has a limited time frame, so it will automatically finish at the end of the **third** *Game Round*.






#### **INFINITY PRODUCTS**

Visit our online store: store.corvusbelli.com

#### INFINITY OUTRAGE MANGA



#### **DUTRAGE CHARACTER PACK REF: 280726-0673**








DOG-WARRRIORS REF: 280169-0497



#### ANACONDA, MERCENARY TAG SQUADRON REF: 280711-0425






#### DRUZE SHOCK TEAMS REF: 280709-0346




#### DRUZE SHOCK TEAMS (SPITFIRE) REF: 280714-0469








#### AUTHORIZED BOUNTY HUNTER (COMBI RIFLE) REF: 280713-0461




AUTHORIZED BOUNTY HUNTER (BOARDING SHOTGUN, BOOTY L2: BIKE) REF: 280717-0525





#### BASHI BAZOUK (SMG) REF: 280484-0615



#### BASHI BAZOUK (BOARDING SHOTGUN) REF: 280482-0591







SCARFACE & CORDELIA, MERCENARY TAG TEAM REF: 280710-0365



GUIJIA SQUADRONS REF: 280378-0545



# CORVUS BELLI IJFIMITY

INFINITY THE GAME. COM